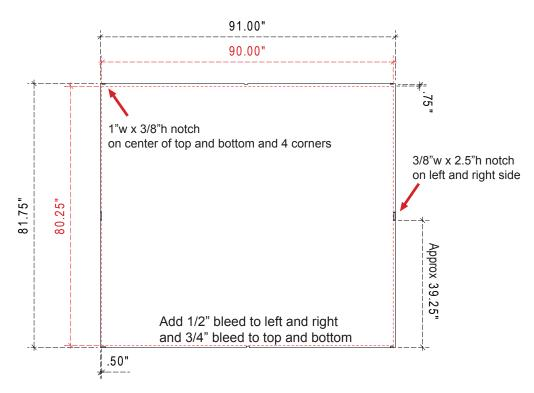


Backwall Tension Fabric Graphic (Included)



Finished Size: 91"w x 81.75"h **Live Area:** 90"w x 80.25"h

Sew 1/2" hook Velcro into front perimeter

NOTE: These dimensions are for graphic layout purposes. Graphic needs to be cut and test fitted to Sacagawea frame.

Product Name: VK-1231

Process: Colossus 8-Color

Material: Poly Knit 9





Single Sided: NO Double Sided: YES

Fabric Option

Knit 9 Unprinted Twill

Print/Cut Size

119.5" (w) X 38" (h) 119.5" (w) X 38" (h)

Final Size

118.5" (w) X 19" (h) 118.5" (w) X 19" (h)

Zipper Length

117.5" 117.5"

Sewing Instructions:

Zipper sewn across top. Seam sides using a 1/2" seam. Test hang on frame.

NOTE: These dimensions are for graphic layout purposes. Graphic needs to be cut and test fitted to Sacagawea frame.

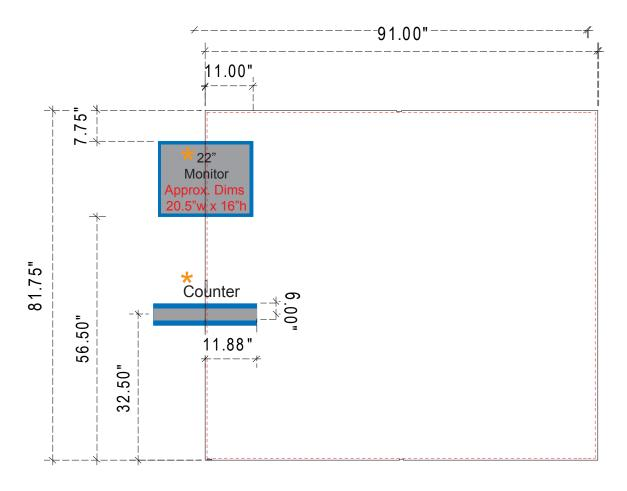
Product Name: VK-1231

Process: See Below

Material: See Below







Blue Area indicates 3/4" bleed area

Monitors can be positioned on left or right side of 10ft unit.

around the counter and the monitor

NOTE: When adding Monitors and Counters to the Sacagawea unit, portions of the graphic will be covered. Please design graphic layout according to suggested locations. -See Header Graphic Dims for header locations.*

NOTE: These dimensions are for graphic layout purposes. Graphic needs to be cut and test fitted to Sacagawea frame. Process: Colossus 8-Color

Material: Poly Knit 9





Product Name: VK-1231

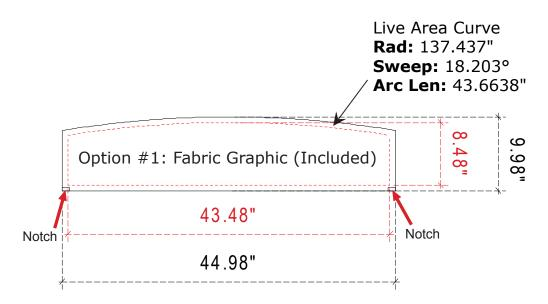
Process: Colossus 8-Color/

Direct Print

Material: 1/8" Sintra

Effective Date: 09/20/13

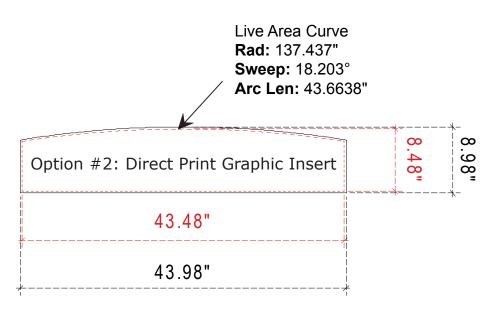
Header Fabric Graphic



Finished Size: 44.98"w x 9.98"h **Live Area:** 43.48"w x 8.48"h

Add 3/4" bleed around perimeter Sew 1/2" Velcro into front perimeter

1/4" Direct Print Header Graphic

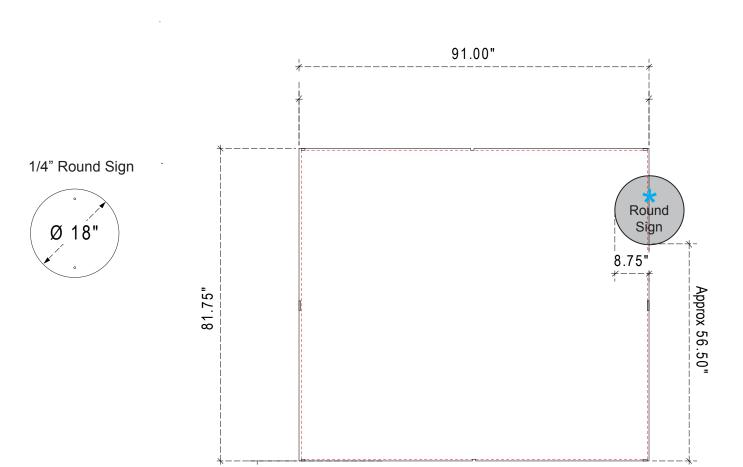


Finished Size: 43.98"w x 8.98"h **Live Area:** 43.48"w x 8.48"h

Add 1/4" bleed around perimeter







NOTE: When using headers with the Sacagawea unit a portion of the graphic will be covered. Please design graphic layout according to desired header shape and location.*

NOTE: These dimensions are for graphic layout purposes. Graphic needs to be cut and test fitted to Sacagawea frame.

Process: Direct Print

Material: 1/4" Sintra or Plex





Product Name: VK-1231

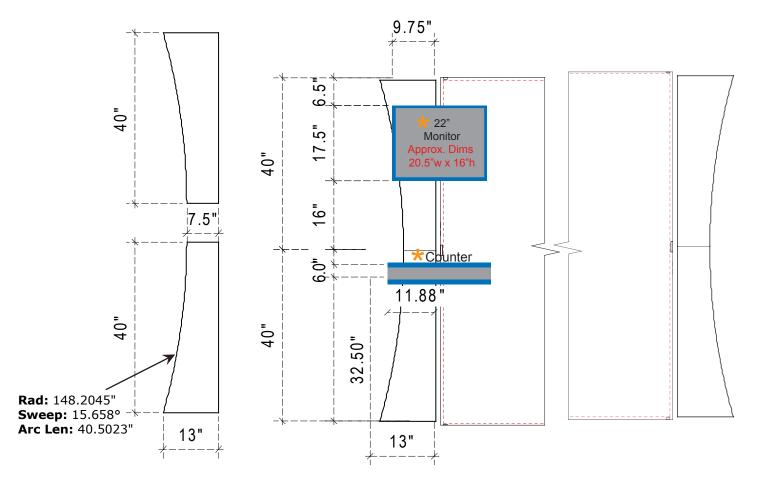
Process: Direct Print

Material: 1/8" Sintra or Plex

Effective Date: 09/20/13

A small portion of your graphic(s) may be hidden by monitor and counter. Please use these diagrams to position your graphics correctly.

Convex Wing for P-Series 20' Unit includes (2) Bottom Panels and (2) Upper Panels



NOTE: These dimensions are for graphic layout purposes. Graphic needs to be cut and test fitted to Sacagawea frame.





Sacagawea Pedestal Insert Dims VK-1231 Model MOD-1243

3

Product Name: VK-1231

Process: Direct Print

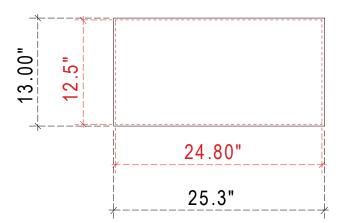
Material: See Below

Effective Date: 09/20/13

NOTE: Graphic files must be @ 150 dpi Finished Size. DO NOT send Flattened Files. Production can not manipulate the content, proportion or color of these files.

Pedestal Front Insert

Material: 1/8" Sintra



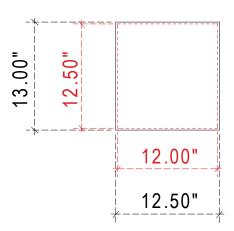
Finished Size: 25.3"w x 13"h

Graphic live area: 24.8"w x 12.5"h

Add 1/4" bleed around perimeter

Pedestal Side Insert

Material: 1/4" Sintra



Finished Size: 12.5"w x 13"h Graphic live area: 12"w x 12.5"h

Add 1/4" bleed around perimeter